

# Every Day Made Better®

A Hot Spring® spa is your personal retreat. It's a well of inspiration from which you can draw at any time - helping you be at your best. Set aside time each day to refocus, refresh and connect with what matters most.

#### **Better Self**

Warm water, buoyancy, and massaging jets can provide a unique sense of personal well-being. It's a special place for you, where the rigors of everyday life are on pause. It prepares you for the day ahead and helps you unwind and sleep better at night. Here, you discover your best self.

#### **Better Relationships**


Spa time with others helps you discover deeper connections and have more meaningful conversations. This is where you can open up and strengthen your bonds. The benefits flow well beyond just your time in the water, it fills your life with moments that fuel your best relationships.

#### **Better World**

In your Hot Spring spa, you slow down to enjoy the natural world sometimes missed in the day-to-day rush. Rediscover a starry summer night, a harvest moon, or falling autumn leaves. Time spent outside, immersed in the warm water of your Hot Spring spa, changes your view of the world. You reconnect with what's important and rediscover how much beauty was in front of you all along.

#### What Makes a Hot Spring Spa Better?

Over four decades, Hot Spring Spas earned its reputation as a leading brand and has sold well over one million hot tubs. We believe our products can enhance your life. Making that true is what defines Hot Spring Spas. Our mission is to provide you with The Absolute Best Hot Tub Ownership Experience® with unparalleled massage, innovations that take the worry out of water care, and energy-saving features that keep operating costs low. With a Hot Spring spa, you can relax and see your days, your nights and yourself in a whole new light.



## Wellness Awaits You

With a Hot Spring spa at
home, the restorative
benefits of hydrotherapy are
yours whenever you desire.
As a daily ritual, your hot tub
can become the foundation of
a wellness lifestyle, helping
you feel better—physically,
mentally and emotionally.

# The Limelight® Collection

You want the very best. You spend your money wisely and make the most of every minute. Your hot tub should live up to your high standards. But with so many choices out there, how do you find your perfect hot tub?

#### The Fountain of You

Meet the Limelight Collection from Hot Spring® Spas. These vibrant, inspiring spas are the ultimate wellness retreat you can enjoy every day and any time, with the added confidence of exceptional quality and industry-leading customer care.
What's more, powerful jets deliver an unparalleled and customizable massage experience. Innovative design makes these spas stand out from the crowd. And they're easy to use and maintain.

Backed by the quality, reliability and reputation of the number one brand in hot tubs, it's easy to see why a Limelight Collection spa is the best premium spa for quality and value.



# Step Into the Limelight

Whether you prefer to soak at the break of dawn or under a star-filled sky, time spent in a Hot Spring® spa will help enrich your life. With more visual appeal, design innovation and interior room than ever, our Limelight® Collection spas are ideal for starting or ending your day refreshed and renewed.

The crisp, clean design opens to a spacious interior where each seat is shaped to follow the body's natural contours for added comfort and support. A variety of massage jets are carefully placed to provide full-body therapy. And its innovative,

multi-point lighting system and full-length corner sconces create a truly special ambiance, whether you're soaking inside the spa or entertaining friends on the patio.

These hot tubs are built for years of enjoyment with premium materials, legendary Hot Spring attention to detail, quality construction, and backed by a comprehensive warranty. With best-in-class service and support, a Limelight Collection spa is everything you are looking for in a hot tub, from the leader in the industry.



#### 1. Worry-free Water Care

FreshWater™ Salt System ready means less time maintaining your spa and more time enjoying it.

#### 2. Sleek Design Inside and Out

Crisp lines and subtle contours offer a fresh

approach to spa design and a look that reflects Hot Spring® quality and innovation.

#### 3. Roomy Seating

Sculpted acrylic seats position your body to relieve stress and keep you in place while providing more interior space.

#### 4. Durable Cabinet

Long horizontal panels with a subtle wood grain combine a contemporary look with timeless beauty. Built to last, the cabinet is backed by a five-year limited warranty.

#### 5. Ready Indicator Light

One glance and you'll know the spa is ready. It also provides service and maintenance diagnostics.

#### 6. Accent Lighting

Points of light in three sizes and full-length corner sconce lights illuminate the spa inside and out. Six colors, adjustable for brightness, create a calm to vibrant visual effect.

#### 7. Easy Deck Installation

The tighter curves on the corners create a clean look and make it easy to build a custom deck around the spa.



# Better Massage

After 40 years and more than a million hot tubs, we've perfected the process for creating a unique warm water massage experience. Lots of powerful jets mean nothing if they don't hit the right spot, with the right amount of therapeutic massage.


Hot Spring<sup>®</sup> spas are designed with seating and jets that work together, giving you a better massage experience that is precise and personalized to your preference.

#### Customizable Massage

You have different needs on different days. Only Hot Spring spas have the Comfort Control® system, which allows you to dial in the ideal amount of air and water for powerful hydromassage or just a soft touch—simply turn the jet face or adjust the air control lever on the bar top. An easy-to-reach diverter lets you control jet flow, allowing you to direct power to specific groups of jets for a truly personalized experience with the SmartJet® system.

#### Head to Toe

Carefully placed jets target specific muscle groups, from your neck to your shoulders, back, calves, wrists and even your feet. Choose your ideal seat. In a Limelight® Collection spa you



have a variety of choices for a complete, full-body massage.

#### Comfort that Fits You

A better massage starts with comfortable seats shaped to fit the body's natural contours. Combined with a spacious foot well and integrated pillows, Limelight Collection seats are positioned to relieve pressure and stress. With multi-level seating, there's a comfortable spot for everyone, and a just-right place for any body's specific need.



Comfort Control lets you control the jet flow on and off to customize your experience.



## Water Care Like No Other

Your time is too valuable to spend it fussing with hot tub chemicals. The FreshWater™ Salt System is a breakthrough innovation that takes the guesswork out of keeping water clean, so you can spend more time enjoying your spa.

#### Simple and Intuitive

Water is sanitized with a titanium cartridge that automatically generates chlorine from salt. Simply set the chlorine output level with the touch of a button.

The system operates through the hot tub's main control panel. Easy-to-read, on-screen messages take out the guesswork by showing you how everything is working and what adjustments might be needed.

#### Natural-Feeling, Longer-Lasting Water

Forget about harsh odors, itchy skin and irritated eyes because chemical usage is reduced. Water is softer and feels natural.

And it conserves water, too. When properly maintained, water life is extended, reducing the need to drain and refill your spa for up to 12 months - that's up to three times longer than other systems.\*

#### Easy Spa Ownership

The titanium cartridge lasts four months and requires no maintenance. When it's time to replace it, you can do it in seconds without tools and without draining the water.

The FreshWater Salt System will change the way you use your hot tub by taking the worry out of water care. With water that's always hot and ready to use, you'll spend less time maintaining your spa and more time using it.



The maintenance-free cartridge can be replaced in seconds, without tools.



One 3-pack of cartridges provides a year's worth of water care.\*



For the ultimate water care solution, add a FreshWater Ag+° silver ion cartridge to further reduce the need for chemical sanitizer.\*\*

<sup>\*</sup>Many factors affect the life of spa water, such as bather load and water chemistry. When spa water is properly maintained considering these factors, a 3-pack of cartridges will keep water clean and clear for up to a full year. \*\*Available in the U.S. only.



#### **Dual-action filtration**

Limelight® Collection spas feature a unique two-filter design for more effective, constant filtration. One filter is dedicated for 24-hour filtration with the SilentFlo 5000® circulation pump that's quiet and continuous. The other filter is dedicated to the jet pumps to clean water when you need it most. Two filters provide more total effective area to keep water cleaner with less maintenance. The simple, top-loading design allows for easy filter cleaning.



# Better Energy Efficiency



Hot Spring® leads the industry in engineering and manufacturing energy-efficient hot tubs. You won't have to worry about high energy bills because our spas feature a comprehensive EnergySmart® system, which keeps the water at your desired temperature while keeping energy costs to a minimum.

 Limelight® Collection spas feature innovative FiberCor® insulation, which fills the cabinet completely to a density four times greater than the half-pound foam used in most spas.



- We manufacture our spa covers to ensure a custom fit and tight seal. Dense foam insulation creates a high R-value core and a special insulating seal prevents heat from escaping at the seam, keeping energy bills low.
- Our SilentFlo 5000<sup>®</sup> low-energy circulation pump continuously moves spa water, while using less energy to operate than a 40-watt light bulb.


- Dedicated WaveMaster® pumps power your jets and are only activated when you need them.
- The SmartJet® system lets you direct power to the specific group of jets you choose. This saves horsepower and energy for when and where you need it.
- We design our No-Fault® Heater to maximize the transfer of heat to the water for ultimate efficiency.
- All models feature dimmer-controlled LED lighting that uses minimal energy.

#### We Set the Standard

However you enjoy your Hot Spring spa, you can be sure it is designed to keep operating costs low. All models meet stringent California Energy Commission (CEC) standards as well as the national energy efficiency standard for portable spas, APSP 14.



# See Things in a Whole New Light



#### **Interior Lighting**

The sights and sounds of moving water can be exceptionally calming and peaceful. Illuminated, water arcing into the spa adds beauty and ambiance to your experience.

#### Match Your Mood

The interior lighting system features multiple points of light in a mix of three lens sizes placed to accent the contours of the spa shell. Match the color to your mood by selecting the hue and brightness of your choice, or cycle through all six vibrant colors.





#### **Exterior lighting**

There's nothing like exterior lighting to set the scene, and the customizable LED lights on Limelight® Collection spas are best appreciated in person to experience their full dramatic impact. Two exterior lights integrate with the front corners of the spa from top to bottom, creating an illuminated and elegant look that is unlike any other. With adjustable brightness and six color options, the multi-color LED lighting can be set to automatically turn on for four hours each evening.



Select from six jewel-tone colors: royal, teal, emerald, gold, plum or ruby.



## At Your Command

#### **Smart, Simple Operation**

Adjust the jets, lighting, wireless entertainment and more with the IQ 2020° spa control system — no programming required. Access the main control panel from inside or outside the spa. Choose your ideal water temperature, then "set it and forget it." Even after a power outage, your spa automatically resumes normal operation to your preferred settings.

#### **Advanced Control Panel**

It's easy to access the spa lock function, a convenient 10-minute clean-up cycle and other features from the main control panel. Dedicated buttons for jets and lighting let you quickly adjust the features you use most.





#### Ready When You Are

You'll always know when your spa is ready—even from a distance and when the cover is on. The proprietary software works as an advanced diagnostic system. Its easy-to-see, color-coded lighting shows at a glance when your spa is at set temperature. The logo light will indicate if it needs maintenance, a filter change or service—something you'll only find in a Hot Spring<sup>®</sup> spa. It's a real advantage, especially in winter.



Green – The spa is ready to use.




Yellow — The spa is safe to use. However, an installed optional feature may need attention.



Red - Contact your dealer. Share the information on the control panel, if available, with the dealer to determine what may be needed.



## Entertainment & Innovations



#### **Wireless Connectivity**


There are so many ways to enjoy entertainment in your Limelight® Collection spa. An optional wireless entertainment system with extended Bluetooth® technology allows you to stream music live or from your playlist. Or, listen to a podcast or audio book. The system connects devices from up to 150 feet, and song titles display on the easy-toread control panel. Order your spa with four speakers placed for optimal sound quality.



#### Picture Perfect

Add the optional all-weather 22" HD Wireless Monitor to enjoy live TV, stream video and more while inside your spa or entertaining in your backyard. The 1080p screen resolution delivers exceptional picture quality with anti-reflective, anti-glare coating. A monitor stand slides under the base of the spa for easy and secure installation. Add a streaming stick or connect to any in-home video source with HDMI convenience. A sturdy frame and tempered glass make this LCD monitor ideal for outdoor use. A heavy-grade vinyl monitor cover offers additional protection in a range of colors to match your spa cover.





#### Just Chillin'

With the optional CoolZone<sup>™</sup> System, you can easily heat or cool the water that's not possible with most spas. Enjoy a cool dip during the day, a warm soak later that night or cold-water therapy any time. The CoolZone System works with your spa heater to efficiently raise or lower the temperature in as little as a few hours.



## Peace of Mind

#### **Get Connected**

Are you on the go, have a second home or just want peace of mind? The Connextion® remote spa control and monitoring system looks after your

Hot Spring® spa even when you can't. This patented

technology allows you and your Hot Spring dealer to monitor your spa from anywhere, and the VirtualValet messaging feature alerts you and your dealer if your spa needs attention. That means regular maintenance or service can be scheduled without delayeven if you're away.



## Accessories

You'll enjoy your spa more often with the added convenience provided by these Hot Spring® Necessories®. They are specifically designed for your Limelight® Collection hot tub so you can get the most out of your experience. Don't compromise your warranty or your investment by choosing other brands. Insist on genuine Hot Spring Necessories.

#### **Open Sesame**

Our proprietary cover removal systems, specifically designed to work with your Hot Spring cover, make using your spa easy. These patented designs eliminate the need to drag the spa cover on and off with each use and help to extend the life of the cover.



#### CoverCradle®

These premium cover removal systems feature a low-profile design and pneumatic gas shocks for ultra-smooth gliding that makes removal a breeze. CoverCradle uses dual

pneumatic shocks. The CoverCradle II uses one gas shock. Both require 24" minimum clearance. (Actual clearance may vary depending on spa model and *location.)* 



#### Lift'n Glide®

It's as simple as it sounds—lift the cover, then glide it back and open for quick, convenient access to your Hot Spring spa. Requires 14" minimum clearance. (Actual clearance may vary depending on spa model and location.)



#### **UpRite®**

Limited clearance on your deck or in your gazebo or small patio? The UpRite cover lifter is ideal and provides added privacy when the hot tub is in use. Requires 7" minimum clearance. (Actual clearance may vary depending on spa model and location.)

#### Easy Access Steps

Complement your Limelight Collection spa and allow for safe entry and exit.



#### **Everwood®**

The Everwood steps are made from the same rigid polymers as your Limelight Collection spa cabinet and are available in matching Coastal Gray, Espresso or Sable cabinet colors.

#### Polymer

Made from durable, lightweight polymer, it's recyclable at the end of its life. Also available in matching Coastal Gray, Espresso or Sable cabinet colors.





#### Spa Side Umbrella

Shade your spa with the 360° rotating spa side umbrella. Powder-coated aluminum and zinc-plated steel make it rust-resistant. A base plate under the spa cabinet provides stability. Available in Crème or Navy with 9' 9" canopy diameter.

#### Spa Side Towel Tree

Keep your towel within reach with this easy-toassemble towel tree. Made of bronze powdercoated aluminum, it makes a stylish and convenient addition to your spa.

#### Spa Side Handrail

The handrail base plate slips securely under the spa cabinet for stability. The handrail swings in and out of your spa, so it's easy to reach upon entering or exiting. A battery-powered LED light adds convenience and safety at night.

# The Absolute Best Hot Tub Ownership Experience®

We are passionate about making the world's best hot tubs and delivering an unparalleled ownership experience. Our hot tubs are consistently recognized for outstanding quality and value. Hot Spring® spas are made by Watkins Wellness®, an experienced team with an average employee tenure of a decade. This dedication and experience means unsurpassed quality, confidence and reliability for you and your family, and many years of enjoyment in your Hot Spring hot tub.





We are the only hot tub brand to sell more than one million spas—that means there are more Hot Spring spas in backyards than any other brand. In fact, some families are second- and third-generation owners! We are the brand of

choice, sold in all 50 states, Canada and more than 70 other countries.



### Watkins Wellness\*

Feel good. Live well.

Watkins Wellness, the leader in hot tub and aquatic fitness products, is part of MASCO Corporation, a Fortune 500 company whose family of quality home products includes:





hansgrohe



We have earned SpaSearch Certification for providing a superior ownership experience every year since the award's inception in 2005.

#### The Best Hot Tub Retailers

When you choose a Hot Spring spa, you choose leading-edge innovation in spa features and design, as well as trained professionals. Our skilled local retailers deliver unmatched customer care before, during and long after your purchase. We have the most extensive network of genuine, passionate and helpful retailers in the industry.

#### A Brand You Can Trust

For more than 40 years, we've built our reputation on quality, but you don't have to take our word for it. Hear from real Hot Spring owners, people just like you at HotSpring.com/Reviews.



#### Our Promise to You

Our warranty is comprehensive and straightforward, and we are proud to disclose it in detail. This is our pledge of quality to you.

- 7 Year No-Leak Shell Warranty
- **5 Year Shell Surface Warranty**
- 5 Year No-Leak Plumbing Warranty
- **5 Year Component Warranty**
- 5 Year No-Fault® Heater Warranty
- 5 Year Everwood® Cabinet Warranty
- 3 Year Light Assembly Warranty

Read full warranty at HotSpring.com/hot-tub-owners/hot-tub-warranty/limelight





# The Limelight® Collection

#### Contemporary Style with Exceptional Performance

The Limelight Collection delivers exceptional quality, beauty and performance. The spacious interiors, geometric design and multi-color points of light accenting the sculpted shells give the spas a modern flair. You can sit back and relax in the spacious seats knowing you've chosen the best – a Hot Spring® spa built for a great massage, low operating costs, and easy maintenance. It's what we call *The Absolute Best Hot Tub Ownership Experience*®.

	Prism™	Pulse®	Flair®	Flash™	Beam™
Spa Models					
Seating	7	7	6	7	4
Lounge	One	No	One	No	No
Dimensions	9'2" x 7'7" x 38"	7'5" x 7'5" x 38"	7' x 7' x 36"	7' x 7' x 36"	6'8" x 6'8" x 33"
Water Capacity	525 Gallons	445 Gallons	335 Gallons	360 Gallons	295 Gallons
Jets	73	49	43	41	19
Voltage	230v/50amp	230v/50amp	230v/50amp	230v/50amp	115v/20amp* or, 230v/50amp
					* Includes G.F.C.I. protected power cord



#### Shell

The shell is a fiberglass-reinforced acrylic material for lasting beauty and durability. Choose from an array of colors ranging from traditional to modern.



#### Cabinet

We pioneered the embossed wood grain look found on spas today, and the Limelight® Collection cabinet features our exclusive Everwood® material built to deliver high style, low maintenance and exceptional durability. Choose from three colors, which complement a variety of architectural styles.



#### Covers

Every Limelight Collection cover is UL classified in accordance with ASTM safety standards. It includes child-resistant safety locks and adjustable straps that help keep it securely in place.



## THE PRISM™

### Seating for 7



## Bigger is Better.

Our largest spa in the Hot Spring<sup>®</sup> Limelight<sup>®</sup> Collection, the Prism is ideal for an active family and entertaining. With seating for seven, it features a relaxing lounge and an Adirondack-style seat with wrist, calf and foot therapy jets.

Designed for an exceptional overall massage experience, the Prism includes several directional Precision® jets and powerful hydrotherapy jets. Its JetStream® XL, found only on our biggest and best Limelight spa, delivers an exceptional foot and leg massage.

See detailed specifications for the Prism on page 32.



#### Model Features

- FreshWater<sup>™</sup> Salt System ready
- JetStream<sup>®</sup> XL jet
- 73 total jets
- Lounge
- Vidro® water feature
- 9'2" x 7'7" x 38"
- 525 gallons



#### Model Features

- FreshWater™ Salt System ready
- 49 total jets
- Open Seating
- Vidro® water feature
- 7'5" x 7'5" x 38"
- 445 gallons

## THE PULSE™ Seating for 7 | 49 Jets



## Relax with the People Who Matter Most.

Stay connected with family and friends in the Pulse, a spacious spa that seats up to seven adults. Open and comfortable, it's an ideal conversation hub that features powerful hydromassage, with directional Precision® jets in the foot pod, accessible from every seat.

See detailed specifications for the Pulse on page 32.

## THE FLAIR® Seating for 6 | 43 Jets



## Surround Yourself with Soothing Jets and Style.

With seating for six that includes a row of open contoured seating and a generous lounge, this popular-sized spa offers great versatility. The Flair features ample space and rejuvenating massage jets carefully placed to treat tension areas throughout the body. With its range of therapy options, this promises to be your go-to place for relaxing in style.

See detailed specifications for the Flair on page 32.



#### Model Features

- FreshWater<sup>™</sup> Salt System ready
- 43 total jets
- Lounge
- Vidro® water feature
- 7' x 7' x 36"
- 335 gallons



#### Model Features

- FreshWater<sup>™</sup> Salt System ready
- 41 total jets
- Open seating
- Vidro® water feature
- 7' x 7' x 36"
- 360 gallons

## THE FLASH™

Seating for 7 | 41 Jets



### A True Crowd Pleaser.

With seating for seven adults and an ample interior, this spa shines as a favorite place for the family. The contemporary geometry is showcased by open seating, an octagonal foot well, and contoured lines accented by multi-color points of light.

The Flash offers a spacious interior with a popular 7' x 7' footprint. A pod in the foot well has four directional Precision® jets for a foot massage from each angled seat.

See detailed specifications for the Flash on page 33.

## THE BEAM™

### Seating for 4 | 19 Jets



## Small Stature. Big Possibilities.

The Beam is a smaller spa, perfect for two yet roomy enough to comfortably fit up to four adults. It's an intimate space where you can immerse in a therapeutic massage and take in the beauty that surrounds you.

Each corner seat features a different hydrotherapy option and the large foot well is an added bonus in this spa's generous interior.

See detailed specifications for the Beam on page 33.



#### Model Features

- FreshWater<sup>™</sup> Salt System ready
- 19 total jets
- Open seating
- Vidro® water feature
- 6'8" x 6'8" x 33"
- 295 gallons

	PRISM™	PULSE <sup>®</sup>	FLAIR®
Seat Capacity	7 adults	7 adults	6 adults
Dimensions	9'2" x 7'7" x 38"/2.79m x 2.31m x 0.97m	7'5" x 7'5" x 38"/2.26m x 2.26m x 0.97m	7' x 7' x 36"/2.13m x 2.13m x 0.91m
Gallons	525 gallons/1,990 liters	445 gallons/1,685 liters	335 gallons/1,270 liters
Dry Weight	1,190 lbs./540 kg	1,015 lbs./460 kg	875 lbs./400 kg
Filled Weight*	6,795 lbs./3,085 kg	5,950 lbs./2,700 kg	4,720 lbs./2,140 kg
Shell Colors	Alpine White, Ice Gray, Platinum, Tuscan Sun or Desert	Alpine White, Ice Gray, Platinum, Tuscan Sun or Desert	Alpine White, Ice Gray, Platinum, Tuscan Sun or Desert
Cabinet Options	Coastal Gray, Espresso or Sable	Coastal Gray, Espresso or Sable	Coastal Gray, Espresso or Sable
Jets	73 TOTAL JETS  1 JetStream® XL jet  1 XL Dual Rotary jet  2 XL Single Rotary jets  3 XL Directional jets  7 Standard Dual Rotary jets  4 Standard Single Rotary jets  4 Standard Directional jets  10 Rotary Precision jets  41 Directional Precision jets	49 TOTAL JETS  1 XL Dual Rotary jet  1 XL Single Rotary jet  2 XL Directional jets  4 Standard Single Rotary jets  2 Standard Directional jets  4 Rotary Precision jets  35 Directional Precision jets	43 TOTAL JETS  1 XL Dual Rotary jet  2 XL Single Rotary jet  1 XL Directional jet  6 Standard Dual Rotary jets  2 Standard Directional jets  31 Directional Precision jets
Water Feature	Vidro® backlit ribbon waterfall	Vidro® backlit ribbon waterfall	Vidro® backlit ribbon waterfall
Water Care System (optional)	FreshWater™ Salt System	FreshWater™ Salt System	FreshWater™ Salt System
Pumps	Pump 1 - Wavemaster® 9200 Two-Speed 2.5 HP, continuous duty 5.2 HP, breakdown torque Pump 2 -Wavemaster® 9000 One-Speed 2.5 HP, continuous duty 5.2 HP, breakdown torque Pump 3 -Wavemaster® 9000 One-Speed 2.5 HP, continuous duty 5.2 HP, breakdown torque	Pump 1 - Wavemaster® 9200 Two-Speed 2.5 HP, continuous duty 5.2 HP, breakdown torque Pump 2 - Wavemaster® 9000 One-Speed 2.5 HP, continuous duty 5.2 HP, breakdown torque	Pump 1 - Wavemaster® 8200 Two-Speed 2.0 HP, continuous duty 4.0 HP, breakdown torque Pump 2 -Wavemaster® 8000 One-Speed 2.0 HP, continuous duty 4.0 HP, breakdown torque
Circulation Pump	SilentFlo 5000° for quiet, continuous filtration	SilentFlo 5000° for quiet, continuous filtration	SilentFlo 5000° for quiet, continuous filtration
Effective Filtration Area	150 sq. ft., top-loading filters	100 sq. ft., top-loading filters	100 sq. ft., top-loading filters
Control System	IQ 2020° with LCD control panel; 230v/50amp, 60Hz or 230v/70amp, 60Hz (optional); Includes G.F.C.I. protected sub-panel	IQ 2020° with LCD control panel; 230v/50amp, 60Hz; Includes G.F.C.I. protected sub-panel	IQ 2020° with LCD control panel; 230v/50amp, 60Hz; Includes G.F.C.I. protected sub-panel
Lighting System	Raio® multi-color interior points of light (38) Exterior multi-color lighting with timer	Raio® multi-color interior points of light (32) Exterior multi-color lighting with timer	Raio® multi-color interior points of light (32) Exterior multi-color lighting with timer
Heater	No-Fault®, 4,000w/230v	No-Fault®, 4,000w/230v	No-Fault®, 4,000w/230v
Vinyl Cover	3.5" to 2.5" tapered, 2 lb. density foam core, with hinge seal in Caramel, Chestnut, or Slate	3.5" to 2.5" tapered, 2 lb. density foam core, with hinge seal in Caramel, Chestnut, or Slate	3.5" to 2.5" tapered, 2 lb. density foam core, with hinge seal in Caramel, Chestnut, or Slate

<sup>\*</sup> Includes water and 7 adults weighing 175 lbs. each Export models available in 240v, 50Hz, 1500w heater

<sup>\*</sup> Includes water and 7 adults weighing 175 lbs. each Export models available in 240v, 50Hz, 1500w heater

<sup>\*</sup> Includes water and 6 adults weighing 175 lbs. each Export models available in 240v, 50Hz, 1500w heater

FLASH™	BEAM™	
7 adults	4 adults	
7' x 7' x 36"/2.13m x 2.13m x 0.91m	6' 8" x 6' 8" x 33"/2.03m x 2.03m x 0.84m	
360 gallons/1,365 liters	295 gallons/1,115 liters	
845 lbs./385 kg	700 lbs./320 kg	
5,070 lbs./2,300 kg	3,860 lbs./1,750 kg	
Alpine White, Ice Gray, Platinum, Tuscan Sun or Desert	Alpine White, Ice Gray, Platinum, Tuscan Sun or Desert	
Coastal Gray, Espresso or Sable	Coastal Gray, Espresso or Sable	
41 TOTAL JETS  1 XL Dual Rotary jet  3 XL Single Rotary jet  1 XL Directional jet  4 Standard Single Rotary jets  4 Standard Directional jets  28 Directional Precision jets	19 TOTAL JETS  1 XL Directional jet  2 Standard Single Rotary jets  2 Standard Directional jets  14 Directional Precision jets	
Vidro® backlit ribbon waterfall	Vidro® backlit ribbon waterfall	
FreshWater <sup>™</sup> Salt System	FreshWater <sup>™</sup> Salt System	
Pump 1 -Wavemaster® 8200 Two-Speed 2.0 HP, continuous duty 4.0 HP, breakdown torque Pump 2 - Wavemaster® 8000 One-Speed 2.0 HP, continuous duty 4.0 HP, breakdown torque	Pump 1 - Wavemaster® 9000 One-Speed 2.5 HP, continuous duty 5.2 HP, breakdown torque or Wavemaster® 7000 One-Speed 1.65 HP, continuous duty 3.5 HP, breakdown torque	
SilentFlo 5000° for quiet, continuous filtration	SilentFlo 5000° for quiet, continuous filtration	
100 sq. ft., top-loading filters	100 sq. ft., top-loading filters	
IQ 2020° with LCD control panel; 230v/50amp, 60Hz; Includes G.F.C.I. protected sub-panel	IQ 2020® with LCD control panel; 230v/50amp, 60Hz; Includes G.F.C.I. protected sub-panel or 115v/20amp, 60Hz; includes G.F.C.I. protected power cord	
Raio® multi-color interior points of light (27) Exterior multi-color lighting with timer	Raio® multi-color interior points of light (30) Exterior multi-color lighting with timer	
No-Fault®, 4,000w/230v	No-Fault <sup>®</sup> , 6,000w/230v or 1,500w/115v	
3.5" to 2.5" tapered, 2 lb. density foam core, with hinge seal in Caramel, Chestnut, or Slate	3.5" to 2.5" tapered, 2 lb. density foam core, with hinge seal in Caramel, Chestnut, or Slate	

<sup>\*</sup> Includes water and 4 adults weighing 175 lbs. each Export models available in 240v, 50Hz, 1500w heater









Visit our website: hotspring.com

Follow us on social media:



@HotSpringSpas



@HotSpringSpas



@hotspring\_spas



/hotspringspas

#HotSpringSpas



We print our brochures on only Forest Stewardship Council (FSC) paper. Printed in the USA on recycled paper that contains 10% post-consumer waste and is FSC certified. FSC ensures that the paper in our brochures contains fiber from well-managed and responsibly harvested forests. Please pass this catalog on or recycle again.



© 2019 Watkins Wellness, 1280 Park Center Drive, Vista, California 92081. All rights reserved. Specifications, colors, and surface materials subject to change without notice. Not all features are available on all products. Printed in USA. Hot Spring, Limelight, Prism, Pulse, Flair, Flash, Beam,
The Absolute Best Hot Tub Ownership Experience, ACE, Clean Screen, Comfort Control, CoverCradle, Connextion, Energy Smart, EverFresh, Every Day Made Better, Everwood, FiberCor, FreshWaterAg+, HydroStream, IQ 2020, Lift in Glide, Necessories, No-Fault, Nobody Backs You Better, Precision,
Raio, SilentFlo 5000, SmartJet, UpRite, Vanishing Act, Vidro and Wavemaster are trademarks of Watkins Manufacturing Corporation. Bluetooth is a registered trademark of the Bluetooth Special Interest Group (SIG). Delta is a registered trademark of Delta Faucet Company. Behr is a registered trademark of Behr
Process Corporation. Hansgrohe is a registered trademark of Hansgrohe SE. All 230v models must be installed by a licensed electrician in accordance with local codes. US Patents #5,810,257; #5,810,267; #5,81









